

Gaston School District

Immunization and Exemption Rates Report K-12

Year 2023-2024 Report HLT628

School Name	School Type	Address	
Gaston Elementary School	Public / Charter	School 300 Park St	
Contact Person	Phone:	City, State, Zipcode	
	Gaston, OR 97119		9
District Name		Date of Report	Assessment Date
Gaston School District		05/09/2024	05/09/2024
School Grades			
KG,01,02,03,04,05,06			

Number of Students Enrolled **: 231

Percent of Students with no immunization or exemption record: 1.73 %

Percent of Students with a medical exemption for one or more vaccines: 0.43 %

Percent missing one or more doses because Percent Vaccinated * of a non-medical exemption * DTap/Tdap 93.07 % 5.19 % Polio 93.07 % 5.19 % Varicella 94.81 % 3.46 % Measles 92.21 % 5.63 % Mumps 95.24 % 3.03 % Rubella 95.24 % 3.03 % Hepatitis B 93.51 % 4.33 % Hepatitis A 91.34 % 5.63 % All Vaccines 90.04 % 3.03 %

^{*} Not all immunizations are required for all grades. These numbers may not total to 100% if some student have medical exemptions, or are incomplete or in the process with immunizations but not need an exemption because they are on schedule.

^{**} There is/are also _____ student(s) enrolled for who immunizations are not required to be reported because their records are tracked by another site or they attend fewer than 5 days per year.



Gaston School District

Immunization and Exemption Rates Report K-12

Year 2023-2024 Report HLT628

School Name	School Type	Address	
Gaston Jr/Sr High School	Public / Charter S	School 300 Park St	
Contact Person	Phone:	City, State, Zipcode	
	Gaston, OR 97119		9
District Name		Date of Report	Assessment Date
Gaston School District		05/09/2024	05/09/2024
School Grades			
07,08,09,10,11,12			

Number of Students Enrolled **: 252

Percent of Students with no immunization or exemption record: 0.79 %

Percent of Students with a medical exemption for one or more vaccines: 0.40 %

Percent missing one or more doses because Percent Vaccinated * of a non-medical exemption * DTap/Tdap 91.67 % 6.75 % Polio 96.03 % 2.78 % Varicella 95.24 % 3.57 % Measles 94.84 % 3.57 % Mumps 96.03 % 2.38 % Rubella 2.38 % 96.03 % Hepatitis B 95.63 % 3.17 % Hepatitis A 94.44 % 3.17 % All Vaccines 88.49 % 1.98 %

^{*} Not all immunizations are required for all grades. These numbers may not total to 100% if some student have medical exemptions, or are incomplete or in the process with immunizations but not need an exemption because they are on schedule.

^{**} There is/are also _____ student(s) enrolled for who immunizations are not required to be reported because their records are tracked by another site or they attend fewer than 5 days per year.



Gaston Elementary School

Immunization and Exemption Rates Report PreK

Year 2023-2024 **Report** HLT627

School Name	School Type	Address	
Gaston Elementary School	Public / Charter School	300 Park St #B	
Contact Person	Phone:	City, State, Zipcode	
		Gaston, OR 97119	
District Name		Date of Report	Assessment Date
Gaston School District		05/09/2024	05/09/2024
School Grades			
PK			

Number of Students Enrolled **: 19

Percent of Students with no immunization or exemption record: 0.00 %

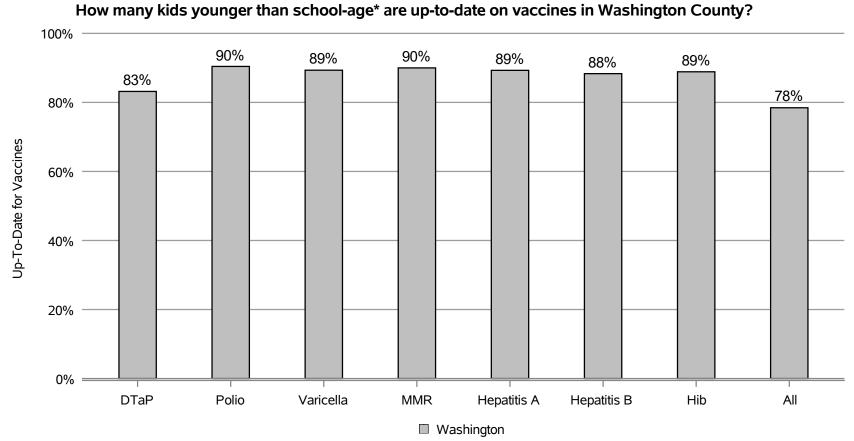
Percent of Students with a medical exemption for one or more vaccines: 0.00 %

Percent Vaccinated * Percent missing one or more doses because of a non-medical exemption *

DTap/Tdap 94.74 % 0.00 % Polio 100.00 % 0.00 % Varicella 100.00 % 0.00 % Measles 100.00 % 0.00 % 0.00 % Mumps 100.00 % Rubella 100.00 % 0.00 % Hepatitis B 100.00 % 0.00 % Hepatitis A 94.74 % 0.00 % Hib 100.00 % 0.00 % ΑII 89.47 % 0.00 %

^{*} Not all immunizations are required for all grades. These numbers may not total to 100% if some student have medical exemptions, or are incomplete or in the process with immunizations but not need an exemption because they are on schedule.

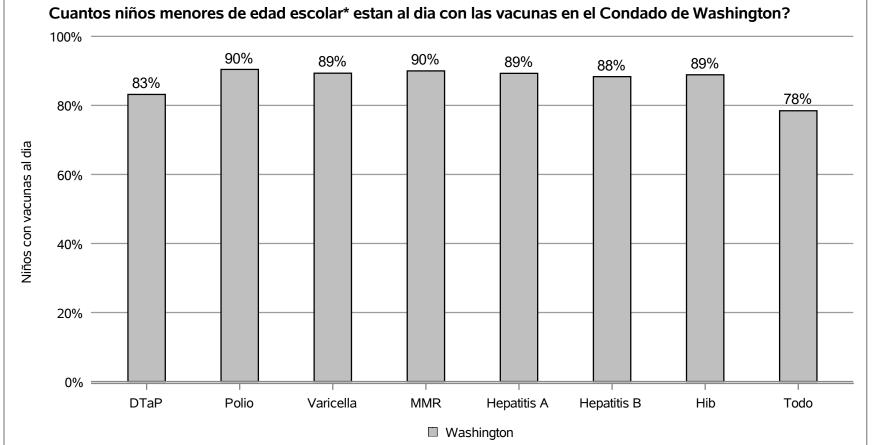
^{**} There is/are also _____ student(s) enrolled for who immunizations are not required to be reported because their records are tracked by another site or they attend fewer than 5 days per year.



*Children age 19 months as of January 17, 2024 through 5 years as of September 1, 2023 DTaP=diphtheria, tetanus, pertussis; MMR=measles, mumps, rubella; Hib=Haemophilus influenzae type b; All=up to date on all of these immunizations

Assessment Date: March 4, 2024 Data source: Oregon ALERT IIS



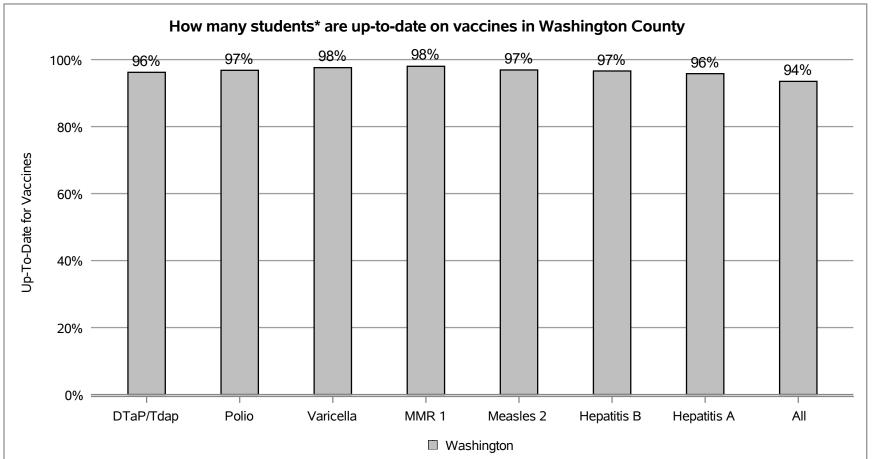


*Niños de 19 meses de edad al 17 de enero del 2024 hasta 5 años de edad al 1 de septiembre del 2023 DTaP=Difteria, Tétano y Tos Ferina; MMR=sarampión, paperas y rubéola; Hib=Haemophilus influenzae tipo b; Todo= al día con todas estas vacunas

Fecha de evaluación: 4 de marzo del 2024

Fuente de datos: Oregon ALERT IIS





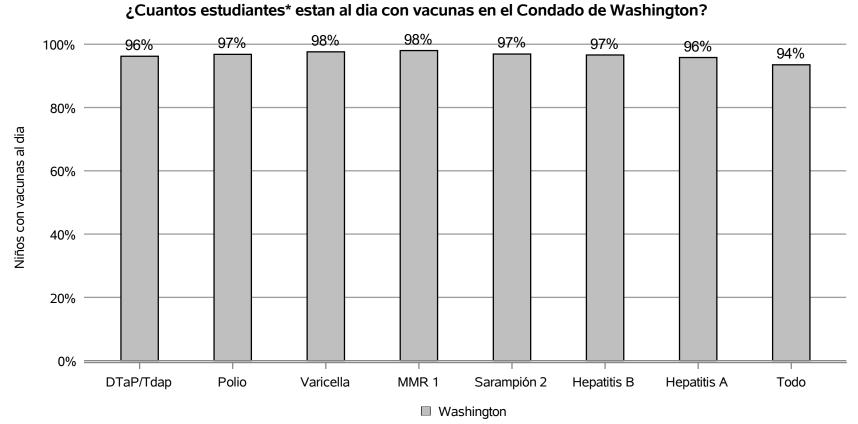
*Kindergarten through 12th grade

DTaP=diphtheria, tetanus, pertussis; MMR 1 = at least 1 dose of a Measles, Mumps, Rubella-containing vaccine; Measles 2 = at least 2 doses of Measles-containing vaccine; All=up to date on all these immunizations

Assessment Date: March 4, 2024

Data Source: Immunization Primary Review Summary Reports





*Jardin de infancia hasta el grado 12

DTaP=Difteria, Tétano y Tos Ferina; MMR 1 = al menos 1 dosis de una vacuna conteniendo sarampión, paperas y rubéola; Sarampión 2 = al menos 2 dosis de vacuna que contenga sarampión;

Todo= al día con todas estas vacunas

Fecha de evaluación: 4 de marzo del 2024

Fuente de datos: Informes de Resumen de Immunización Primaria

